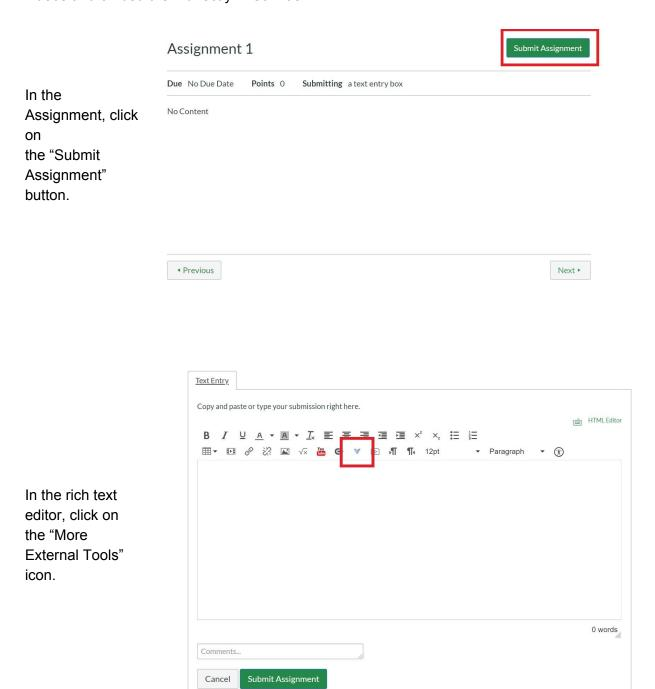
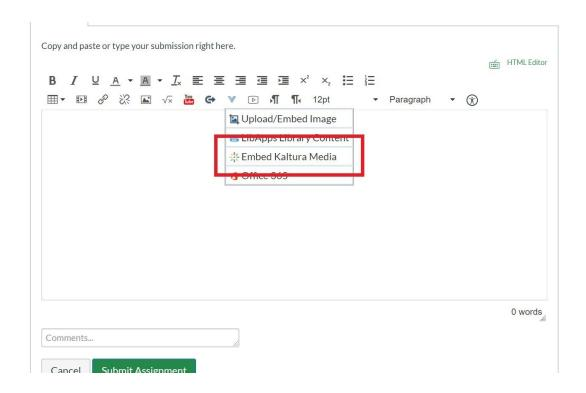
Submitting a Kaltura Video in an Assignment

Instructors can easily create active learning assignments in Canvas which include student video submissions. Students will be able to choose a video or videos from their My Media or record videos and embed them directly in Canvas.

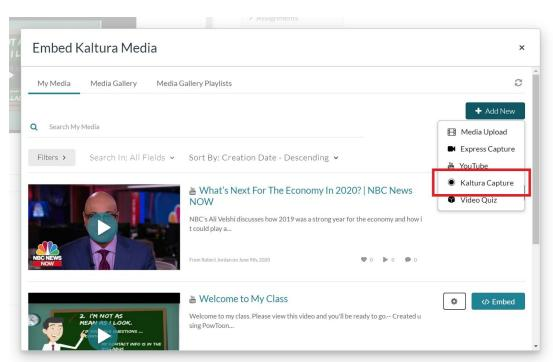


Select "Embed Kaltura Media" from the dropdown menu.

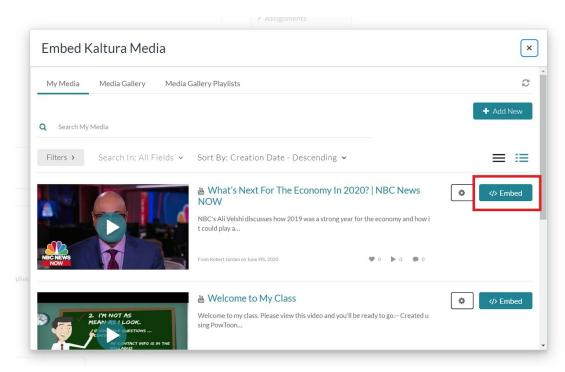


If you need to create a new video recording, click "Add New" then select the "Kaltura Capture" option from the dropdown menu.

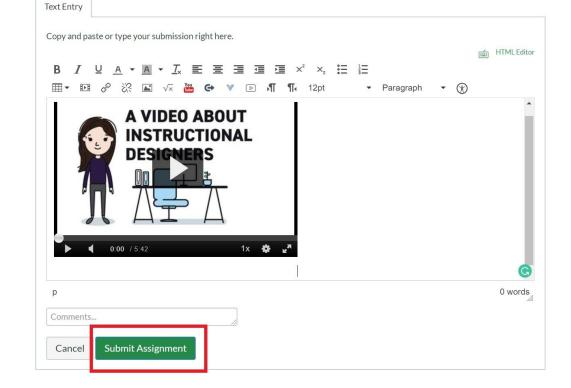
(See "Recording your Video in Kaltura".)



If you already have a video in your My Media folder, select the Kaltura video you want to use and click the "</> Embed" button.



Once the video embed appears in the text box, click the "Save" button to post your video.



Congratulations! You have submitted a Kaltura video to your assignment in Canvas.